

Sendai Station West exit. Get off at the 'Sendai-shi Tenmondai' bus stop

Takeya Kotsu bus "Akiu-Kawasaki West Sendai Linet" leaves from

Richmond Hotel, near Sendai Station. Get off at the 'Vishikigaoka

Access: 30 minutes by Ayashi Kanko bus from the bus stop in front of

Admission: Exhibition Room 600 yen; Planetarium 600 yen; Exhibition

Opening Hours; 9:00 a.m.-5:00 p.m. (Saturday until 9:30 p.m., exhibition

Closed Days: Wednesdays, the 3rd Tuesday of every month \*2\*3

room until 5 p.m.). Last admission is 30 minutes before closing time.

tion rooms and a 1.3 m diameter telescope named Hitomi.

29-32 Vishikigaoka 9-chome, Aoba-ku, Sendai 989-3123

equipped with a planetarium, astronomic exhib

3 Sendai Astronomical

A comprehensive astronomical exhibition gallery

台文天市台山 **Violativis** 

7-chome Kita / Tenmondai Iriguchi' bus stop then walk for 5 minutes.

Room + Planetarium (1 time) 1,000 yen \* 1

Tel: 022-391-1300 Fax: 022-391-1301



The Sendai Museum

This leaflet is designed to support you in enjoying museums in Sendai

and is specifically designed for foreign visitors and residents in Japan. One side provides you with basic information, such as a list of museums and a map of the area, while the other side offers you a more casual, first-hand museum report from foreigners living in Sendai, sharing with

you the charms of the museums from a foreign perspective. Sendai's wide and rich variety of museums is one of its highlights. We hope this leaflet

**Experience** 

**Bus Stop Map** 

1:4.700

will enrich your experience in the city!

808 Bus Stop Number

Bicycle Parking

Parking

Nearest Subway Station

Coin-Operated Lockers

Restaurant

Guide Dog \
Assistance Dog Access

Mheelchairs Available

\*3) Are closed from the end of December to early January.

sion fees may apply for special exhibitions and events.

Station

TAXI

will be closed on the following day instead.

Please note that almost all museums:

Wheelchair Access

təlioT əərT-rəirzed

Mursing Room

pasn slodmys

West exit). Get off at the 'Yamada Taihaku Shobosho-mae' bus stop, then Access: 30 minutes by bus from bus stop No.7 or 8 (outside Sendai Station Admission: 200 yen \* 1 reception hours: 9:00 a.m.-12:00 p.m., 12:30 p.m.-3:00 p.m.)

Closed Days: Mondays, the 4th Thursday of every month \*2\*3 Opening Hours: 9:00 a.m.-4:45 p.m. (admission until 4:15 p.m., workshop Tel: 022-307-5665 Fax: 022-743-6771 10-1, Yamada Uenodai-cho, Taihaku-ku, Sendai 982-0815

era, excavated at the historic ruins of Yamadauenodai. It offers This museum has restored a village that dates back to the Jomon



製力森の文點市台山 S Sendai City

workshops such as making earthenware.



Jomon Site Park




館学将市台山ムエーリス Science Museum 1 3M Sendai City

The Sendai Museum Experience of



More Than Just Seeing



then walk for 3 minutes. You can also use the 'Loople Sendai' sightsee-

West exit. Get off at the 'Hakubutsukan / Kokusai Center-mae' bus stop,

Access; 10 minutes by bus from bus stop No. 9 in front of Sendai Station

the Date family. Approximately 1,000 items are permanently

culture and arts and crafts, including cultural assets donated by

This museum houses materials related to Sendai's history

Opening Hours: 9:00 a.m.4 24:4-m.n (last admission 4:13 p.m.)

Admission; 400 yen \* 1

Closed Days: Mondays \*2\*3

館附割市台山

5 Sendai City Museum

Sendai

**G:** Fukushima Art N

(福島美術館)

Tel: 022-225-3074 Fax: 022-225-2558

26 Kawauchi, Aoba-ku, Sendai 980-0862

Interpretation Support Hotline Provided by Sendai International Relations Association (SIRA)

A language "first aid kit"

Access; 5 minute walk from Nagamachi-minami station on the Namboku

Closed Days: Mondays, the 4th Thursday of every month \*2\*3

3-1 Nagamachi-minami 4-chome, Taihaku-ku, Sendai 982-0012

Tomizawa Site Museum

pizioric ruins, have been preserved and are open to the public.

Traces of life from 20,000 years ago, found in the Tomizawa

(ム气シーェミ森の海峡) 館 科 根 遺 沢 富 市 台 山

Opening Hours; 9:00 a.m.q  $^{\mbox{$\Delta$}.\mb$ 

Tel: 022-246-9153 Fax: 022-246-9158

(Chitei-no-Mori Museum)

4 Sendai City

Tel: 022-224-1919

(Sendai International Center Koryu Corner)

For travel information, basic questions about daily life, and to bridge The service is available:

- from 9:00 a.m. to 8:00 p.m.

- in English, Chinese, Korean, Tagalog, Portuguese and Vietnamese.

\*Interpretation service is free of charge. Normal telephone charges apply.

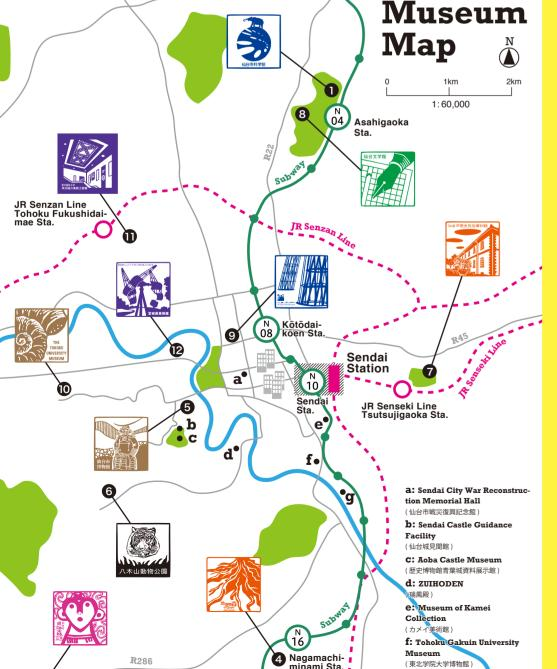
### SMMA Museum Map Online www.smma.strikingly.com

Google Maps-based English maps and addresses of the SMMA museums are available online, as well. The website is compatible with multiple devices and will assist you in getting to the museums in a variety of situations, from collecting information on your PC before coming to Sendai to getting directions along the way on your tablet or smart-



Published by SENDAI MIYAGI MUSEUM ALLIANCE In collaboration with Sendai International Relations Association (SIRA) Date of Issue: January 2015

Supported by the Agency for Cultural Affairs Government of Japan in fiscal 2014



Station West exit. Get off at the 'Dobutsu Koen-mae' bus stop.

43 Yagiyama Honcho 1-chome, Taihaku-ku, Sendai 982-0801

Admission; 400 yen \* 1

(.m.q 00:£ noissimba

Closed Days: Mondays \*2\*3

Tel: 022-229-0631 Fax: 022-229-8419

according to their habitat and taxonomy.

園公ᅉ健山木八市台山

Zoological Park

6 Sendai Yagiyama

Access; 25 minutes by bus from bus stop No. 9, 11 or 12 from Sendai

sion 4:00 p.m.). From November to February 9:00 a.m.-4:00 p.m. (last

Opening Hours: From March to October 9:00 a.m.-4:45 p.m. (last admis-

Almost 500 animals from all over the world are displayed

## Sendai Astronomical Observatory 仙台市天文台



### David Donovan / UK

One of the many highlights of this museum is the enormous telescope. Due to its size, when I entered the room I didn't even notice it was a telescope! It's great to have a facility such as this only half an hour away from Sendai's city centre.

> The telescope is touch panel-operated. Just touch the star you want to see,



Hitomi Telescope One of the largest telescopes in Japan, with a 1.3m aperture! It is capable of observing stars as dark as 17th

and it automatically



# Huge!

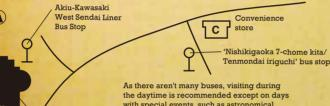
Did you know that you can see stars even in the daytime? Being able to see stars shining in a blue sky is a fantastic experience!

### Mesmeric!

It was the most realistic planetarium I have ever seen. As you look up you really feel like you're travelling through the Milky Way!







the daytime is recommended except on days with special events, such as astronomical observation sessions. Before you leave, try to find the marker for Jupiter somewhere!

## Sendai City Tomizawa Site Museum

(Chitei-no-mori Museum) 仙台市富沢遺跡保存館(地底の森ミュージアム)

## Tomizawa Site

More Than

sense of discovery and learning.

Just Seeing

Museums Offering Workshops and Sensory Experiences

Astronomy, an ancient Jomon village and a glacial period forest ... This edition features museums where you can directly interact with exhibitions, touching, making and experiencing them. It doesn't matter whether or not you understand Japanese. Physical sensations and hands-on experiences will give you a universal

This is the first museum in the world to preserve and exhibi an entire archaeological site where the remains of a forest and traces of human lives wer found, including traces of a Paleolithic-era bonfire and more than a hundred fragments of

### Monica Kassab / USA

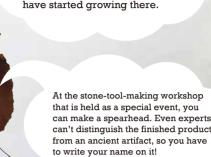
What's unique about this museum is that it was built around the unearthed remains of a 20,000-year-old forest in order to preserve them. When you enter the spacious underground chamber you're drawn into a mysterious world. The museum is also conveniently located close to a subway station and a large shopping mall.



When you see the remains you might be curious about their texture. There's a display where you can touch a precious, 20,000-year-old piece of wood. You won't believe what it feels like!



Outside the museum they've re-created a glacial-period forest. Researchers check to make sure that no plants from other periods have started growing there.





"The Mall Sendai Nagamach Large shopping mall where

## Sendai City Jomon Site Park 仙台市縄文の森広場

The Jomon Period is the time in prehistoric Japan from about 10,000 B.C. to about 300 B.C., characterized by cord-marked potteries, elaborate tools and jewelry.

### Alise Donnere / Latvia

In the 4,000-year-old village unearthed here, you can experience the life of the Jomon Period with a wide variety of workshops that will make a perfect souvenir of your journey. It's a place you should lay back and enjoy for a nice and slow day.



### It's amazing a whole house from 4,000 years ago has been reconstructed!

Yamada Uenodai Site On this site, a Jomon Period dwelling site as well as storage holes and traps to catch animals have been unearthed.

# Other-worldly!

Excavation is still ongoing, and there's still so much to be known. It's great fun to imagine what it was like by looking at the artifacts and the restored village!



Making a magatama accessory starts off from rounding a stone. It takes a bit of time, but when you finish polishing it, you've got your own original accessory!



There are dozens more Iomon workshops to try, such as making pottery, clay dolls and fire! It's just so exciting to think about what to do next!

Magatama

This is a kind of accessory

Although it is believed to

have been used for



e Natori River is nearby, and there are quite a few interesting shops such as a secondhand bookshop and a tea ceremony tool shop. A staff member told me it's always nice to get bread in the nearby bakery "Pensee" and eat it you can have quite a nice view

Tool Shop "Seihodo"

## **Other Voices**



Although we could only share stories with you from three people this time, internationals in Sendai are enjoying our museums and we are collecting a lot more voices. Just to share a few...

Sendai City Jomon Site Park



FU WENTING

China

I enjoyed the outside exhibitions amidst rich greenery, as well as experiencing the life of Jomon people. It's really a museum I'd like to recommend to my friends. Hana, the mascot character of the museum, is quite cute, too. Don't miss it!

## Sendai City Tomizawa Site Museum

I quite liked the 3-D photos that showed what it looked liked when things were unearthed. The video was also very interesting and comprehensive, letting us know what people were doing here back then!



NGO DUC THUAN

## **Information**

### **Temporary Closure of Sendai City Museum** December 1, 2014 - March 27, 2015



Due to refurbishment and the hosting of an exhibition for guests at the World Conference on Disaster Risk Reduction, the Sendai City Museum is closed to the general public from December 1, 2014 to March 27, 2015. It is a complete closure that includes not only exhibition rooms, but also the restaurant, museum shop and reference room on the ground floor.

Our apologies for any inconvenience, and thank you for your understanding.

URL http://www.city.sendai.jp/kyouiku/museum/ (available in Japanese only)



### About the Sendai-Miyagi Museum Alliance (SMMA)

SMMA is a joint project wherein various museums from the Sendai / Miyagi area put together their intellectual resources to achieve better functionality for the region. SMMA aims to create a new-era museum that meets the needs of the region. To achieve this, SMMA intends to gather knowledge and know-how from each museum's curators and specialists through joint events spanning several fields. SMMA also aims to do this by collaborating with school education, nuturing and assisting the talented people active in the region and by opening tourist attractions, efforts that were before hard to

Inquiries: Sendai Miyagi Museum Alliance Secretariat

2-1 Kasuga-machi, Aoba-ku, Sendai 980-0821

Closed on weekends and national holidays

Tel: 022-713-4483 Fax: 022-713-4482

(available in Japanese only) URL: http://www.smma.jp





